


Putting Things in Order














Chronology

Match the image with the event letter. (Events are shown in the table below)













































Put the image letters into the boxes: oldest event into 1 to the most recent into 10.

1	2	3	4	5	6	7	8	9	10























Complete the table putting the events and dates into c _____ order.

	Jumbled	Jumbled	C 0	Ordered	Ordered	BC AD
	Event	Date	DE	Event	Date	
0	Battle of Hastings	1939 to 1945				
0	World War 1	85 Million				
Н	Cretaceous Era	1066				
L	Genghis Khan	500 to 400				
R	The Last Ice Age	13 Billion				
Υ	1st Man On Moon	33				
С	The Big Bang	50 Thousand				
0	Roman Era	1969				
G	World War 2	1162				
N	Jesus Died	1914 to 1918				

Chronology

Match the image with the event letter. (Events are shown in the table below)













































Put the image letters into the boxes - oldest event into 1 to the most recent into 10.

1	2	3	Δ.	5	6	7	R	9	10
_	_		•			•	_		















0

G





Complete the table putting the events and dates into c _____ order.

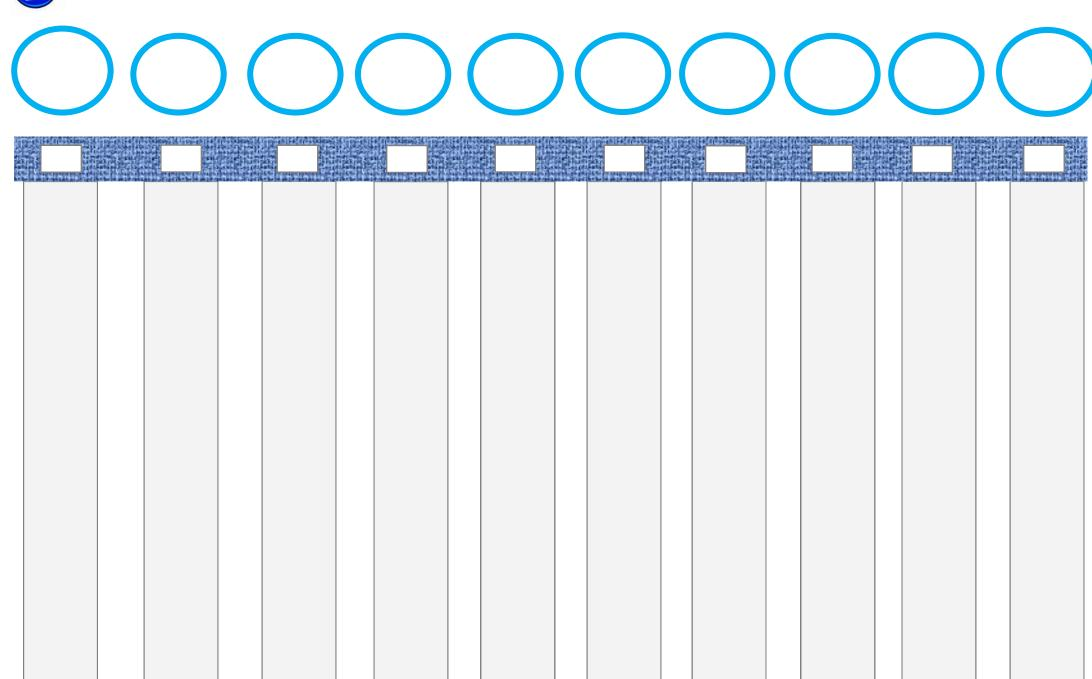
\Rightarrow	Jumbled Event	Jumbled Date	C O D E	Ordered Event	Ordered Date	BC AD
0	Battle of Hastings	1939 to 1945	С	The Big Bang	13 Billion	ВС
0	World War 1	c 85 Million	Н	Cretaceous Era	85 Million	ВС
Н	Cretaceous Era	1066	R	The Last Ice Age	50 Thousand	ВС
L	Genghis Khan	c 500 to 400	0	Roman Era	500 to 400	BC – AD
R	The Last Ice Age	c 13 Billion	N	Jesus Died	33	AD
Υ	1st Man On Moon	33	0	Battle of Hastings	1066	AD
С	The Big Bang	c 50 Thousand	L	Genghis Khan	1162	AD
0	Roman Era	1969	0	World War 1	1914 to 1918	AD
G	World War 2	c 1162	G	World War 2	1939 to 1945	AD
N	Jesus Crucified	1914 to 1918	Υ	1st Man On Moon	1969	AD

Chronology + Using Timelines

BC =						C		AD = CE =					
		Ор	<mark>otion - p</mark> u	<mark>ıt the info</mark> r	mation fro	om the	chronol	ogy table	2 into the	timeline	below.		
1: Billi)()())(
В	BCE												
	ine big bang = The creation of the Universe.												



Option = Create a timeline for famous person, sports team, family member, country or event.



History Skills - Sample Resource

This resource is free to use and share.

Access the entire **50 page History Skill** unit PLUS THOUSANDS more icHistory teaching resources using the **Site Pass Discount**.

If you have questions about the resources or details about the site pass offer you can message me directly phil@ichistory.com

www.icHistory.com

